RESEARCH ARTICLE

Open Access



Laparoscopic metabolic surgery for the treatment of type 2 diabetes in Asia: a scoping review and evidence-based analysis

Zhiyong Dong¹⁺, Sheikh Mohammed Shariful Islam²⁺, Ashley M. Yu³, Rui Qu¹, Bingsheng Guan¹, Junchang Zhang¹, Zhao Hong⁴ and Cunchuang Wang^{1*}

Abstract

Background: Laparoscopic metabolic surgery has been previously shown to be an effective treatment for obese patients with type 2 diabetes (T2DM). The objective of this scoping review is to determine the impact of metabolic surgery for the treatment of type 2 diabetes in Asia and perform an evidence-based analysis.

Methods: We performed a literature search in PubMed for research on laparoscopic metabolic surgery for the treatment of T2DM in Asia region. We classified the included studies based on the *Oxford Center for Evidence Based Medicine* guidelines. And performed and evidence analysis.

Results: In total, 205 articles were identified. 62.9% of the studies were from East Asia. The evidence of 26 studies are level I, 59 are level II. Laparoscopic sleeve gastrectomy (LSG) was the most commonly reported surgical procedure (63.1%) in Asia. The number of laparoscopic metabolic surgery for T2DM in Asian countries has increased rapidly over the last 8 years. We identified 16 studies which showed that laparoscopic metabolic surgery is an effective and safe treatment for T2DM in patients with a BMI of > 25 kg/m² to < 35 kg/m² in Asia.

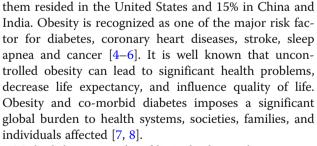
Conclusions: Our results suggest that laparoscopic metabolic surgery might be an effective and safe treatment for T2DM patients with $BMI < 35 \text{ kg/m}^2$, and that LSG is the most commonly performed surgical procedure for this in Asia.

Keywords: Metabolic surgery, Type 2 diabetes, Obesity, BMI < 35 kg/m², evidence-based analysis

Background

The prevalence of type 2 diabetes mellitus (T2DM) and obesity is increasing rapidly worldwide, especially in developing countries [1]. The International Diabetes Federation reportedin 2015 that there were 450 million diabetic patients globally [2]. 85–95% of the patients had T2DM, and 75% were from low-income countries [2]. Ng et al. [3] evaluated that the total number of obese persons were 671 million all over the world. 13% of

¹Department of Bariatric Surgery, the First Affiliated Hospital of Jinan University, No.613, Huangpu Avenue West, Guangzhou 510630, China Full list of author information is available at the end of the article



Medical therapy can be of limited value in the treatment of obese patients with T2DM [9–11]. Wittgrove et al. [12] performed the first five cases of laparoscopic gastric bypass surgery in 1993–1994 which showed promising results of weight loss. Since then, laparoscopy has become the main method of bariatric surgery. In 1995, Walter Porieset al. [13] found that bariatric surgery can significantly reduce weight.



© The Author(s). 2018 **Open Access** This article is distributed under the terms of the Creative Commons Attribution 4.0 International License (http://creativecommons.org/licenses/by/4.0/), which permits unrestricted use, distribution, and reproduction in any medium, provided you give appropriate credit to the original author(s) and the source, provide a link to the Creative Commons license, and indicate if changes were made. The Creative Commons Public Domain Dedication waiver (http://creativecommons.org/publicdomain/zero/1.0/) applies to the data made available in this article, unless otherwise stated.

^{*} Correspondence: twcc2015@163.com

 $^{^{\}dagger}\mathrm{Zhiyong}$ Dong and Sheikh Mohammed Shariful Islam contributed equally to this work.

In this same study, 83% of T2DM patients, and 98% of patients with impaired glucose tolerance, experienced postoperative normalization of blood sugar, serum insulin, and glycosylated hemoglobin, following surgery, and a long-term stabilization of T2DM remission [13]. Evidence shows that bariatric surgery not only control a patient's weight, but can also improve obesity-related complications, including hypertension, hyperlipidemia, snoring, sleep apnea syndrome, polycystic ovarian syndrome, and other metabolic diseases, especially T2DM [14-18]. At present, the common metabolic surgical procedures performed are: laparoscopic sleeve gastrectomy (LSG), laparoscopic adjustable gastric banding surgery (LAGB), laparoscopic biliopancreatic diversion with duodenal switch (BPD-DS), and laparoscopic Roux-en-Y gastric bypass (LRYGB) [19-21]. The most effective metabolic surgical procedures are the RYGB and duodenal switch [19-21].

Several reports of laparoscopic metabolic surgery for T2DM are available in different Asian countries. However, information regarding which surgical methods are most suitable for T2DM in Asia is scarce. Therefore, we performed this scoping review and evidence-based analysis to understand the current and common bariatric surgical procedures for T2DM in Asia.

Methods

Search strategy

We conducted a literature search from the electronic databases of PubMed from 1st January, 1994 to 19st November, 2017. The following key search terms were used: "bariatric surgery OR metabolic surgery OR obesity surgery OR weight loss surgery" AND "diabetes mellitus" AND "names of Asian countries and regions: according to WHO list of countries and regions." There were no language restrictions.

Screening

Three authors were involved in the independent title and abstract screening of potentially relevant articles. All screening was performed independently and in duplicate. If there were any discrepancies between authors and a consensus was unable to be reached, a fourth author was consulted.

Inclusion and exclusion criteria

Studies describing laparoscopic metabolic surgery for T2DM, in patients with or without obesity were included. Studies were included if they were conducted in one of 49 Asian countries. We excluded all studies from non-Asian countries, patients without type 2 diabetes, and any non-laparoscopic surgeries.

Literature screening and data extraction

Three reviewers (DZ, QR, GB) independently extracted the following terms from each study: year of publication, the country of first author, regions (East Asia, Southeast Asia, South Asia, West Asia, Central Asia), title, presence of patients with or without T2DM, language, type of bariatric surgery, and the type of clinical research (animal trials, basic research). All data was extracted in duplicate, and any disagreements of data extractionwere resolved through discussion between authors.

Evidence grade criteria and statistical analysis

Three reviewers (DZ, QR, GB) independently classified the clinical study, using *Oxford Center for Evidence Based Medicine (EBM) Levels of Evidence* guidelines (https:// www.cebm.net/2017/05/ocebm-levels-of-evidence/) [22]. Any difference between the reviewers was resolved by discussion. Data extraction was performed using Microsoft Excel 2007 software.

Results

Literature search

Our search yielded 919 articles (including 102 systematic review/meta-analyses, 52 randomized controlled trials (RCTs), 398 cohort studies, 129 case series, 238 case reports and others) from all over the world, and 205 articles in Asian countries (including 13 systematic review/ meta-analyses, 10 RCTs, 59 cohort studies, 35 case series, and 88 case report and others). Of the 205 reports included, 157 were clinical research, 44 were basic research, and four animal trials. Our study flow diagram is shown in Fig. 1.

Laparoscopic metabolic surgery for T2DM in Asia

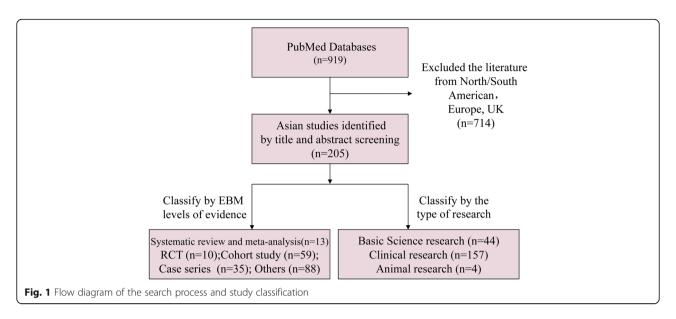
From our search, there is a trend of increased reporting of literature on laparoscopic metabolic surgery for T2DM in Asian countries and regions over the past decade, as shown in Fig. 2.

The distribution of reports on laparoscopic metabolic surgery for T2DM in Asia

The distribution and proportion studies were: 129 papers from East Asia (62.9%), mostly from China, Japan, and South Korea; 12 papers from Southeast Asia (5.9%), located in Singapore, and Malaysia; 29 papers from South Asia (14.1%), distributed in India; and 34 papers from West Asia (16.5%), representing Israel, Turkey, and Saudi Arabia. Only one paper represented Central Asia (0.5%) from Kazakhstan. These results are presented in Fig. 3.

The level of clinical study on laparoscopic metabolic surgery for T2DM in Asia

Clinical studies were classified according to the Oxford Center for EBM Levels of Evidence guidelines: Level I 1a



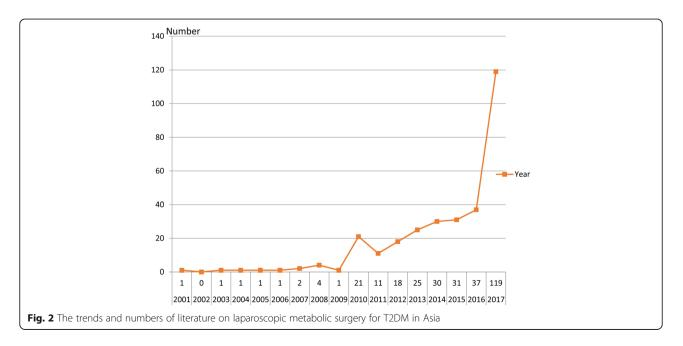
(systematic review/ meta-analysis) - 13 articles were published in Asia out of 102 globally, accounting for 12.7%; Level I 1b (RCT) - 10 out of 52 globally (19.2%); Level II 2b (cohort study) - 59 out of 398 globally (14.8%); Level IV 4 (case series) - 35 out of 129 globally (27.1%). Of the 238 case reports or other articles published globally representing Level V 5 evidence, 88 were from Asia (37.0%) (Table 1).

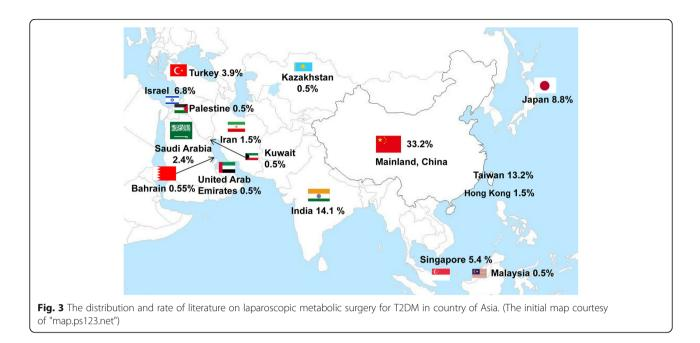
The procedures of clinical study on laparoscopic metabolic surgery for T2DM in Asia

A total of 13,742 patients were reported to have undergone laparoscopic metabolic surgery for T2DM from the included studies in Asia. 3752 (27.3%) cases were performed by LRYGB, and majority in East Asia (53.2%). 8242 (60.0%) cases by LSG, 70.4% in East Asia. 653 (4.8%) by LGAB, and 1095 (8.0%) by other metabolic surgery procedures.

Clinical study of laparoscopic metabolic surgery for T2DM with BMI of > 25 kg/m² to < 35 kg/m² in Asia

There were two RCTs, one cohort study, and 14 case series whereby a total of 507 cases were performed by LRYGB, 172 by MGB, 107 by LSAGB, 57 by LJISSA and 51 by LSG. 16 studies were on laparoscopic metabolic surgery for T2DM with BMI of > 25 kg/m² to < 35 kg/m² in Asia (Table 2) [22–37]. Thirteen studies were from China, two from India, and one from South Korea. All the





16 studies reported a different rate, ranging from 53 to 96.2% of remission of diabetes in patients with T2DM and BMI of > 25 kg/m² to < 35 kg/m². There were no reported mortalities in any of the trials, post-operative follow-up times ranging from 1 week up to 5 years (Table 3). Moreover, the major complications were incomplete intestinal obstruction, mild upper gastrointestinal bleeding, excessive postoperative suture line bleeding with shock, anastomotic ulceration, anemia, low albumin, bile reflux, excess weight loss, early hemorrhage, marginal ulcers, seromas, nausea, vomitingand diarrhea, gastric fistula and infection, all complications were cured by symptomatic treatment (Table 3). These results suggest that laparoscopic metabolic surgery may be effectively used to treat T2DM in patients with BMI of > 25 kg/m² to $< 35 \text{ kg/m}^2$ in Asia [23–38].

Discussion

This scoping review identified 205 studies of laparoscopic metabolic surgery for T2DM in Asia and performed an evidence-based analysis. Most of the studies were clinical research (78.0%) and published in English (94.1%) with increasing numbers of publication each year during the past decade. Using the *Oxford Center for* *EBM Levels of Evidence*, only 12.1% of the studies were of Level I evidence, mostly conducted in East Asia (62.1%). LSG was the most commonly reported surgical procedure, accounting for 64.9% in Asian countries. All studies reported that laparoscopic metabolic surgery was safe and effective for T2DM with or without obesity. There were 16 studies on T2DM with BMI of > 25 kg/m² to < 35 kg/m², mostly from China. 70.2% procedures were LRYGB [23–38]. Our review suggests that laparoscopic metabolic surgery might be a safe and effective treatment in T2DM patients with BMI from 25 kg/m² to 35 kg/m².

This study suggests that the use of laparoscopic metabolic surgery for T2DM is increasing in Asia, especially in China and India. This may be due to the increasing number of obese patients in this region. Adela Hruby et al. [39] reported that from 1980 to 2010, in most Asian countries and region, the incidence of obesity and overweight has increased in both children and adults. Obesity is highly prevalent in China and India, representing a high proportion of the total number of people with obesity and diabetes globally [40]. The role of laparoscopic metabolic surgery for obesity with T2DM has been included in many national guidelines in Asia and

Table 1 The level of included clinical study on laparoscopic metabolic surgery for T2DM

Levels	Type of study	No. of World	No. of Asian	Rates
l 1a	Systematic review/ meta-analysis	102	13	12.7% (13/102)
l 1b	RCT	52	10	19.2% (10/52)
ll 2b	Cohort study	398	59	14.8% (59/398)
IV 4	Case series	129	35	27.1% (35/129)
V 5	Case report/other	238	88	37.0% (88/238)

b
Asia
L L
2.
m L
Ď
35
V
\leq
B
ìt
2
S
TZD
ğ
Σfc
ē
gun
CS
·—
tabo
ά
Ĕ
.ĕ
000
ğ
bai
л la
õ
þ
stu
<u>_</u>
ĿÜ
÷
of
ĿĽ
risti
acter
chai
a)
Ĕ
2
able
Tal

Author/Year	Country	BMI (kg/m2)	Duration of 2TDM (years)	Procedure No.	Author/Year Country BMI (kg/m2) Duration of Procedure No. Age 2TDM (years)	Age	Conclusion	Type of study
Du 2016 [23]	China	LRYGB 31.20 ± 3.4 LSG 32.1 ± 2.8	LRYGB 5.0 ± 4.2 LSG 3.5 ± 3.4	LRYGB LSG	LRYGB 64 (21:43) LSG 19 (4:15)	LRYGB 42.3 ± 9.4 LSG 39.2 ± 9.0	Both LSG and LRYGB are safe and effective bariatric procedures for T2D with diabetes and BMI <35 kg/m ²	Cohort Study
Di 2016 [24]	China	28.2 ± 1.2	8.9 ± 5.2	LRYGB	66 (30:36)	50.4 ± 11.4	RYGB resulted in significant clinical and biochemical improvements in Chinese patients with BMI 25–30 kg/m ² and T2MD: 3 years	Case Series
Gong 2016 [25]	China	26.5 ± 1.4	> 7.3 ± 4.9	LRYGB	31 (14:17)	46	LRYGB is safe and effective for T2DM patients with BMI < 28 kg/m^2 $$	Case Series
Kular 2016 [26]	India	30–35	6.5 ± 3.1	MGB	128 (46:82)	41.6 ± 10.2	MGB provides good, long-term control of T2DM in patients with class I obesity. Early intervention results in higher remission rates.	Case Series
Li 2016 [27]	China	24–30	9.2 ± 8.1	LJISSA	57 (23:34)	43.1 ± 16.3	LISSA seems to be a promising procedure for the control of T2DM	Case Series
Yang 2015 [28]	China	SG: 31.8 ± 3.0 LRYGB: 32.3 ± 2.4	SG:4.0 ± 1.7 LRYGB:4.2 ± 1.9:	SG LRYGB	SG:32 (9:23) LRYGB: 32 (12:19)	SG: 40.4± 9.4 LRYGB:41.4 ± 9.3	In this three-year study, SG had similar positive effects on diabetes and dyslipidemia compared to RYGB in Chinese T2DM patients with BMI of 28–35 kg/m ²	RCT
Yi 2015 [29]	China	LRYGB:25.7 ± 0.9 LRYGBS:26.9 ± 0.7	LRYGB:5.9 ± 4.5 LRYGBS:6.1 ± 4.7	LRYGB LRYGBS	LRYGB:30 (22:8) LRYGBS:30 (24:8)	LRYGB:48.2 ± 8.2 LRYGBS:49.1 ± 6.2	Both procedures are effective treatments for T2DM patients with BMI < 35 kg/m ² . LRYGB with a small gastric pouch is more suitable for Chinese diabetic patients with BMI <35 kg/m ² .	RCT
Kim 2014 [30]	Korea	25.3 ± 3.2	9.6 ± 5.2	LSAGB	107 (53:54)	46 ± 11	After LSAGB surgery in non-obese T2DM patients, the control of T2DM was possible safely and effectively.	Case Series
Shrestha 2013 [31]	China	26.71 ± 0.69	< 10	LRYGB	33 (24:9)	49.51 ± 1.33	An improvement in postsurgical insulin sensitivity, after LRYGB even in low BMI patients with T2DM.	Case Series
Lakdawala 2013 [32]	China	30–35	8.4 (3.5–14.5)	LRYGB	52 (27:25)	49 (20–65)	LRVGB is a safe, efficacious, and cost-effective treatment for uncontrolled T2DM in patients with a BMI of 30–35 $\rm kg/m^2$	Case Series
Wu 2013 [33]	China	30.15 ± 1.73	4.9±2.7	LRYGB	8 (2:6)	42.25 ± 9.95	Roux-en-Y gastric bypass has a beneficial effect on weight loss and glucose metabolism in obese type 2 diabetes patients with lower BMI	Case Series
Zhu 2012 [34]	China	26.20 ± 3.56	5.98 ± 4.54	LRYGB	30 (22:8)	48.16 ± 3.56	LRYGB is beneficial for non-obese T2DM patients in China	Case Series
Huang 2011 [35]	Taiwan, China	30.81 (25.00– 34.80)	6.57 (1–20)	LRYGB	22 (2:20)	47 (28–63)	Early intervention in low-BMI patients yields better remission rates because age, BMI, and duration of T2DM predict glycemic outcomes.	Case Series
Lee 2011 [36]	Taiwan, China	30.1 ± 3.3	5.4 ± 5.1	LRYGB	62 (24:38)	4 3.1 ± 10.8	Laparoscopic gastric bypass facilitates immediate improvement in the glucose metabolism of inadequately controlled non-severe obese T2DM patients, and the benefit is sustained up to 2 years after surgery	Case Series

G	
	•
ne	
Ħ	
0	
Q	
σ	
¥Si	
~	
.⊆	
2	
7	
ĝ	b
-	
35	
V	
=	
BP	
/ith	
≧	
é	
6	
Ê	
p	
Ť	
2	`
g	2
Ĕ	ĺ
S	
. <u>U</u>	
0	
ā	
ŝta	
Ψ	
<u> </u>	
. <u>U</u>	
ac	
Ñ	
Õ	
ğ	
Q	
on la	
v on l	
v on l	
v on l	
I study on Is	
stic of clinical study on li	
I study on Is	
ristic of clinical study on li	
ristic of clinical study on li	
aracteristic of clinical study on li	
racteristic of clinical study on li	
e characteristic of clinical study on li	
he characteristic of clinical study on li	
The characteristic of clinical study on li	
2 The characteristic of clinical study on li	
2 The characteristic of clinical study on li	
2 The characteristic of clinical study on li	
The characteristic of clinical study on li	

			-		````			
Author/Year	Country	uthor/Year Country BMI (kg/m2)	Duration of 2TDM (years)	Procedure No.	No.	Age	Conclusion	Type of study
Shah 2010 India [37]	India	28.9 ± 4.0 kg/m2 8.7 ± 5.3	8.7 ± 5.3	LRYGB 15 (8:7)	15 (8:7)	45.6±12	LRYGB safely and effectively eliminated T2DM in Asian Indians with BMI < 35 kg/m ²	Case Series
Lee 2008 [38]	Taiwan, China	31.7 ± 2.7	NS	LMGB	44 (6:38)	39.0 ± 8.9	Despite a slightly lower response rate of T2DM treatment, patients with BMI < 35 kg/m ² still had an acceptable DM resolution, and this treatment option can be offered to this group of patients.	Case Series

LAYGB Laparoscopic Roux-en-Y Gastric Bypass, VFA Visceral fat area, MGB Mini-gastric bypass, LJISSA Laparoscopic jejunoileal side-to-side anastomosis, LMGB laparoscopic mini-gastric bypass, LSAGB Laparoscopic single anastomosis gastric bypass

Author/ Year	Comorbidity	Μ	Diabetes remission rate	R/C	Major outcomes	Major Complications	Follow-up
Du 2016 [23]	Hypertension, Dyslipidemia Hyperuricemia Sleep apnea	0	LRYGB/LSG: 75%/78.9% at 1-year; 57.4% /52.9% at 3-year.	0	BMI, FPG, 2 h-PG, HbA1C, FCP, 2 h-CP, FINS, HOMA- IR	one Incomplete intestinal obstruction, one mild upper gastrointestinal bleeding	All completed 1 year follow-up, 3 were lost at 2 years, 2 lost at 3 years.
Di 2016 [24]	Hypertension, hyperlipidemia	0	74.2% (49/66) at 1-year; 57.6% (38/66) at 3-year	0	BMI, FPG, 2 hPG, HbA1C, FCP, FINS, HOMA-IR	No state	All completed 3 years follow-up
Gong 2016 [25]	Hypertriglyceridemia, Hypertension, Retinopathy Peripheral neuropathy	0	93.5% (29/31) at 6-month	0	BMI, FPG, HbA1c, CP, FINS, GLP-1	No severe complications	All completed at 1, 3 and 6 months follow-up
Kular 2016 [26]	No state	0	1, 2, 5 and 7 years were 81,8% (18/22), 78.9% (30/38),70.3% (57/81) and 68.5% (74/108)	0	BMI, waist, HbA1c, EWL, mean weight	excessive postoperative suture line bleeding with shock, anastomotic ulceration, anemia, low albumin, bile reflux, excess weight loss	Only 16%(128) of patients lost to follow0up after 7 years
Li 2016 [<mark>27</mark>]	No state	0	59.6% (34/57) at 1-year	0	FPG, 2hPBG, HbA1C, BMI, 1 h C-P	one early hemorrhage	All at 1 year follow-up
Yang 2015 [<mark>28</mark>]	Hypertension	0	SG/RYGB: 78.6% (22/32)/ 85.2% (23/32) at 3-year	0	HbA1c, FBG, CP, BMI	Two gastroesophageal reflux, a anemia	55 patient completed 3 years follow-up
Yi 2015 [<mark>29</mark>]	No state	0	LRYGB/LRYGBS: 30% (9/30)/47% (14/30)	0	BMI, HOMA-IR, HbA1c, FPG, FCP, 2hCP	10 marginal ulcers, two gastrointestinal hemorrhage	All at 1 year follow-up
Kim 2014 [30]	No state	0	53%, 63%, 90% at 1, 2 and 3 year	a 1a	BMI, HbA1c, Fasting glucose, 2 h glucose, CP, Insulin, HOMA-IR	Postoperative bleeding, outflow stasis, infected fluid collection, leakage	144 at 1 year, 116 at 2 year, 51 at 3 year
Shrestha 2013 [31]	No state	0	A significant decrease in the levels of FPG, 2 h PG, HbA1c, and TG	0	BMI, HbA1c, FPG, 2hPG, FINS, HOMA-IR	No state	All at 3 month follow-up
Lakdawala 2013 [<mark>32</mark>]	Hypertension, dyslipidemia, hyperuricemia, gastroesophageal reflux disease, sleep apnea, joint pain	0	96.2% (50/52) at 1 year and 5 year	0	Average blood glucose, FINS, postprandial serum insulin, FCP, HbA1c	one seromas and one nausea, no major complication	4d, 1,3,6, months, 1, 2, 3, 4, 5 years
Wu 2013 [33]	No state	0	75% at 2 months, 83.3% at 4 months	0	BMI, FPG, 2hPG, HbA1c	two vomiting and diarrhea, two gastric fistula and infection	All at 2 months, 6 at 4 months.
Zhu 2012 [34]	Chronic gastritis, fatty liver, hypertension, hypertriglyceridemia, diabetic retinopathy, diabetic nephropathy	0	Significant reduction in Glycosylated hemoglobin, diabetes was completely resolved in 9 cases	0	BMI, Waist-hip ratio, FPG, 30 m PG, 2 h PG, HbA1C	No major complication	All at 12 months follow-up
Huang 2011 [35]	Hyperlipidemia, hypertension, steatohepatitis, gouty arthritis	0	90.9% (20/22) at 12 months.	0	BMI, Glucose, HbA1, ctriglyceride	No state	All at 12 months follow-up
Lee 2011 [36]	No state	0	0%,11%, 37%, 53%, 57%, and 55% patients in 1, 4, 12, 26, and 52 weeks and 2 years	0	BMI, Glucose, insulin, HbA1c, HOMA, Glucose, Insulin, Insulinogenic index	seven minor complications, no major complication	62 at 1,4 week, 45 at 12 week, 40 at 26 weeks, 30 at 52 weeks, 20 at 2 years.
Shah 2010 [37]	Hypertension, dyslipidemia	0	80% (12/15)at 3 months	0	BMI, Waist circumference, Fasting blood glucose, HbA1c	No major complication	All at 6, 9 months
Lee 2008 [38]	2 comorbidity	0	76.5% (34/44) at 1 year	0	BMI, glucose, T-chole, Triglyceride, insulin, CP, HbA1c	No major complication	At 1 year

other regions globally [41–43]. The recent increases in funding investments in medical research in China could also be a contributing factor to the increase in the number of studies. The total number of international publication in China has ranked second in the world in 2015, which may indicate that there is more scientific activities being conducted in China [44]. It is reported that there were 50 million bariatric surgeries globally in 2014, LSG accounting for 51.7%, RYGB 26.8%, BPD-DS 11.5%, and AGB 9.5% [45]. The 3rd annual conference of Chinese Society for Metabolic and Bariatric Surgery in 2015 reported that in China, LSG accounted for 65.5% and LRYGB 28.9% of bariatric procedures.

Previous studies have shown that LSG is a low-risk, easy to perform, faster, less expensive, and more effective weight loss procedure with lower complication rates, and may have a better safety profile in the short-term compared to LRYGB [46-48]. However, Li JF et al. [49] suggested that LRYGB is more effective than LSG for the treatment of T2DM and metabolic syndrome. Yang et al. [27] reported in a RCT of 64 patients that both LSG with LRYGB procedures achieved complete remission of T2DM with glycated hemoglobin (HbA1c) <6.0% without taking any diabetic medications. The LRYGB group had significantly greater weight loss than the SG group (p = 0.017). A cohort study among 304 patients indicated that LRYGB showed improved effectiveness in T2DM resolution when compared to LSG at a 5-year follow-up assessment [50]. Evidence also suggests that LRYGB could rapidly improve insulin resistance and associated pancreatic beta-cell function [51, 52]. And both LSG and LRYGB have been suggested as safe and effective bariatric procedures for obesity [53]. Therefore, laparoscopic metabolic surgery has been widely recommended as the most effective treatment for T2DM patients with BMI \ge 35 kg/m² or in patients with one or more severe obesity-related co-morbidities (T2DM, hypertension, hyperlipidemia, obstructive sleep apnea, etc.) [54-57]. Laparoscopic metabolic surgery also be considered to be an option to treat T2MD in patients with BMI 30.0–34.9 kg/m² or 27.5–32.4 kg/m² in Asian descent, and inadequately controlled hyperglycemia despite optimal medical treatment by either oral or injectable insulin during Diabetes Surgery Summit II [54].

This investigation reveals interesting results that the research of laparoscopic metabolic surgery for T2DM with BMI of > 25 kg/m² to < 35 kg/m² has increased in Asian countries (Fig. 2; Table 3), and all studies had an acceptable diabetes mellitus resolution (remission rate range from 52.9 to 96.2% at 1, 3, or 5 years). A meta-analysis including nine trials (from China, USA, Chile, Brazil and Spain) with T2DM and BMI < 35 kg/m² undergoing LRYGB, suggested that these patients had a significant decrease in BMI (P < 0.00001),

remission of diabetes (glucose, P < 0.00001, hemoglobin A1c, *P* < 0.00001) at 12 months follow-up [58]. Lee et al. [38] investigated 201 patients with impaired fasting glucose or T2DM undergoing laparoscopic mini-gastric bypass, and showed that 76.5% patients with 25 kg/m² <BMI < 35 kg/m² met treatment goals (HbA1C < 7%, LDL < 150 mg/dl, triglyceride <150 mg/dl) compared with 92.4% patients with BMI > 35 kg/m². Although, all 16 studies in our review showed that laparoscopic metabolic surgery is effective for patients with BMI of > 25 kg/m^2 to < 35 kg/m^2 in Asian countries, further research is needed to determine whether these effects are universal across other countries. Moreover, there were no mortalities nor severe complications reported in any of trials (Table 3) [23-38]. And the Table 3 showed that most surgery for T2DM with low BMI were performed in East Asia, which is correlated with a lower BMI than in European/western patients, the risk of T2DM in different ethnics is different. In Asia, the related complication of T2DM occurred when BMI is not high. This might also influences indication for "diabetes-surgery" [18, 59-61].

This review has some limitations: Firstly, this study only analyzed the Asian literature from a single database, PubMed, and might not include studies published in other regional or national databases. Secondly, we could not perform a meta-analysis in our present study to compare the differences between low and high (BMI > 25 kg/m² to < 35 kg/m² vs BMI \geq 35 kg/m²) and other characteristics due to heterogeneity of the reports. Thirdly, there is a lack of well-designed rigorous randomized controlled trials investigating this intervention, and therefore a paucity of high-level evidence to support any recommendations. Therefore, further research is obligatory to understand long-term health outcomes, improvements and sustainability of the glycemic control and advance surgical procedures.

Conclusions

This review demonstrated that SLG and LRYGBP are the two commonly used surgical procedures for T2DM patients with comorbid obesity in Asia. Laparoscopic metabolic surgery can be performed in T2DM patients with BMI of > 25 kg/m² to < 35 kg/m². However, there is a need for further research to identify long-term complications, sustained rates of diabetes resolution, and promotion of the further development of metabolic surgery in Asia.

Abbreviations

BMI: Body Mass Index; BPD-DS: Laparoscopic biliopancreatic diversion with duodenal switch; EBM: Evidence-based medicine; IDF: International Diabetes Federation; LAGB: Laparoscopic adjustable gastric banding surgery;

LRYGB: Laparoscopic Roux-en-Y gastric bypass; LSG: Laparoscopic sleeve gastrectomy; RCT: Randomized control trial; T2DM: Type 2 diabetes

Availability of data and materials

Not applicable to this study as no datasets were generated during the current study. We used data from published papers.

Authors' contributions

CW, ZH and ZD designed the study. ZD, AY and SI drafted the manuscript. ZD, SI, QR, BG and JZ extracted the data and analysis the selected papers. All authors reviewed and approved the final version of this paper.

Author's information

Our author team has expertise in Evidence-based medicine, epidemiology, and meta-analysis. CW, ZD, QR, BG and Jz are surgeons in laparoscopic metabolic surgery for T2DM.

Ethics approval and consent to participate

Not applicable.

Consent for publication

Not applicable.

Competing interests

All authors declare that they have no competing interests.

Publisher's note

Springer Nature remains neutral with regard to jurisdictional claims in published maps and institutional affiliations.

Author details

¹Department of Bariatric Surgery, the First Affiliated Hospital of Jinan University, No.613, Huangpu Avenue West, Guangzhou 510630, China.
²Institute for Physical Activity and Nutrition (IPAN), Deakin University, Melbourne, VIC 3125, Australia. ³Faculty of Medicine, University of Ottawa, Ottawa, Canada. ⁴Robert H Lurie Medical Research Center, Feinberg School of Medicine, Northwestern University, Chicago, IL 60611, USA.

Received: 25 May 2018 Accepted: 6 September 2018 Published online: 17 September 2018

References

- Islam SM, Purnat TD, Phuong NT, Mwingira U, Schacht K, Fröschl G. Noncommunicable diseases (NCDs) in developing countries: a symposium report. Global Health. 2014;10:81.
- International Diabetes Federation (IDF). IDF Diabetes Atlas. 8th Edition. Brussels: International Diabetes Federation; 2017. http://www.diabetesatlas.org. Accessed 19 Nov 2017.
- Ng M, Fleming T, Robinson M, et al. Global, regional, and national prevalence of overweight and obesity in children and adults during 1980-2013: a systematic analysis for the global burden of disease study 2013. Lancet. 2014;384(9945):766–81.
- Lavie CJ, Milani RV, Ventura HO. Obesity and cardiovascular disease: risk factor, paradox, and impact of weight loss. J Am Coll Cardiol. 2009;53(21): 1925–32.
- Koh-Banerjee P, Wang Y, Hu FB, Spiegelman D, Willett WC, Rimm EB. Changes in body weight and body fat distribution as risk factors for clinical diabetes in US men. Am J Epidemiol. 2004;159(12):1150–9.
- Dobbins M, Decorby K, Choi BC. The association between obesity and cancer risk: a meta-analysis of observational studies from 1985 to 2011. ISRN Prev Med. 2013;2013:680536.
- Chan RS, Woo J. Prevention of overweight and obesity: how effective is the current public health approach. Int J Environ Res Public Health. 2010;7(3): 765–83.
- Islam SMS, Lechner A, Ferrari U, et al. Healthcare use and expenditure for diabetes in Bangladesh. BMJ Global Health. 2017;2(1):e000033.
- Mingrone G, Panunzi S, De Gaetano A, et al. Bariatric-metabolic surgery versus conventional medical treatment in obese patients with type 2 diabetes: 5 year follow-up of an open-label, single-Centre, randomised controlled trial. Lancet. 2015;386(9997):964–73.

- Mingrone G, Panunzi S, De Gaetano A, et al. Bariatric surgery versus conventional medical therapy for type 2 diabetes. N Engl J Med. 2012; 366(17):1577–85.
- Yan Y, Sha Y, Yao G, et al. Roux-en-Y gastric bypass versus medical treatment for type 2 diabetes mellitus in obese patients: a systematic review and meta-analysis of randomized controlled trials. Medicine (Baltimore). 2016;95(17):e3462.
- 12. Wittgrove AC, Clark GW, Tremblay LJ. Laparoscopic gastric bypass, roux-en-Y: preliminary report of five cases. Obes Surg. 1994;4(4):353–7.
- Pories WJ, Swanson MS, MacDonald KG, et al. Who would have thought it? An operation proves to be the most effective therapy for adult-onset diabetes mellitus. Ann Surg. 1995;222(3):339–50 discussion 50-2.
- Kalyvas AV, Hughes M, Koutsarnakis C, et al. Efficacy, complications and cost of surgical interventions for idiopathic intracranial hypertension: a systematic review of the literature. Acta Neurochir. 2017;159(1):33–49.
- Skubleny D, Switzer NJ, Gill RS, et al. The impact of bariatric surgery on polycystic ovary syndrome: a systematic review and meta-analysis. Obes Surg. 2016;26(1):169–76.
- Nagendran M, Carlin AM, Bacal D, et al. Self-reported remission of obstructive sleep apnea following bariatric surgery: cohort study. Surg Obes Relat Dis. 2015;11(3):697–703.
- Wu GZ, Cai B, Yu F, et al. Meta-analysis of bariatric surgery versus nonsurgical treatment for type 2 diabetes mellitus. Oncotarget. 2016;7(52): 87511–22.
- Cummings DE, Cohen RV. Bariatric/metabolic surgery to treat type 2 diabetes in patients with a BMI < 35 kg/m². Diabetes Care. 2016;39(6):924–33.
- 19. Kumar N. Weight loss endoscopy: development, applications, and current status. World J Gastroenterol. 2016;22(31):7069–79.
- Umemura A, Lee WJ, Sasaki A, Wakabayashi G. History and current status of bariatric and metabolic surgeries in East Asia. Asian J Endosc Surg. 2015;8(3): 268–74.
- 21. American Society For Metabolic & Bariatric Surgery (ASMBS). Bariatric Surgical Society Takes On New Name, New Mission And New Surgery. https://www.medicalnewstoday.com/releases/80433.php.
- Phillips BBC, Sackett D, Badenoch D, Straus S, Haynes B, Dawes M. Updated by Jeremy Howick March 2009. Oxford Centre for Evidencebased Medicine – Levels of Evidence (March 2009). 1998. Available from https://www.cebm.net/2009/06/oxford-centre-evidence-based-medicinelevels-evidence-march-2009/.
- Du X, Zhou HX, Zhang SQ, Tian HM, Zhou ZG, Cheng Z. A comparative study of the metabolic effects of LSG and LRYGB in Chinese diabetes patients with BMI < 35 kg/m². Surg Obes Relat Dis. 2017;13(2):189–97.
- Di J, Zhang H, Yu H, Zhang P, Wang Z, Jia W. Effect of roux-en-Y gastric bypass on the remission of type 2 diabetes: a 3-year study in Chinese patients with a BMI <30 kg/m². Surg Obes Relat Dis. 2016;12(7):1357–63.
- 25. Gong K, Li K, Zhang N, et al. Gastric bypass procedure for type 2 diabetes patients with $BMI < 28 \text{ kg/m}^2$. Surg Endosc. 2017;31(3):1172–9.
- 26. Kular KS, Manchanda N, Cheema GK. Seven years of mini-gastric bypass in type II diabetes patients with a body mass index < 35 kg/m(2). Obes Surg. 2016;26(7):1457–62.
- Li J, Xie G, Tian Q, Hu Y, Meng Q, Zhang M. Laparoscopic jejunoileal side-toside anastomosis for the treatment of type 2 diabetes mellitus in Chinese patients with a body mass index of 24–32 kg/m². J Cancer Res Ther. 2016; 12(Supplement):5–10.
- Yang J, Wang C, Cao G, et al. Long-term effects of laparoscopic sleeve gastrectomy versus roux-en-Y gastric bypass for the treatment of Chinese type 2 diabetes mellitus patients with body mass index 28-35 kg/m(2). BMC Surg. 2015;15:88.
- Yi B, Jiang J, Zhu L, Li P, Im I, Zhu S. Comparison of the effects of roux-en-Y gastrojejunostomy and LRYGB with small stomach pouch on type 2 diabetes mellitus in patients with BMI < 35 kg/m(2). Surg Obes Relat Dis. 2015;11(5):1061–8.
- Kim MJ, Hur KY. Short-term outcomes of laparoscopic single anastomosis gastric bypass (LSAGB) for the treatment of type 2 diabetes in lower BMI (< 30 kg/m(2)) patients. Obes Surg. 2014;24(7):1044–51.
- Shrestha C, He H, Liu Y, Zhu S, Xiong J, Mo Z. Changes in Adipokines following laparoscopic roux-en-Y gastric bypass surgery in Chinese individuals with type 2 diabetes mellitus and BMI of 22-30 kg.M(–2.). Int. J Endocrinol. 2013;2013:240971.
- 32. Lakdawala M, Shaikh S, Bandukwala S, Remedios C, Shah M, Bhasker AG. Roux-en-Y gastric bypass stands the test of time: 5-year results in low body

mass index (30-35 kg/m(2)) Indian patients with type 2 diabetes mellitus. Surg Obes Relat Dis. 2013;9(3):370–8.

- Wu Q, Xiao Z, Cheng Z, Tian H. Changes of blood glucose and gastrointestinal hormones 4 months after roux-en-Y gastric bypass surgery in Chinese obese type 2 diabetes patients with lower body mass index. J Diabetes Investig. 2013;4(2):214–21.
- Zhu L, Mo Z, Yang X, et al. Effect of laparoscopic roux-en-Y gastroenterostomy with BMI<35 kg/m(2) in type 2 diabetes mellitus. Obes Surg. 2012;22(10):1562–7.
- Huang CK, Shabbir A, Lo CH, Tai CM, Chen YS, Houng JY. Laparoscopic roux-en-Y gastric bypass for the treatment of type II diabetes mellitus in Chinese patients with body mass index of 25-35. Obes Surg. 2011;21(9): 1344–9.
- Lee WJ, Chong K, Chen CY, et al. Diabetes remission and insulin secretion after gastric bypass in patients with body mass index < 35 kg/m². Obes Surg. 2011;21(7):889–95.
- Shah SS, Todkar JS, Shah PS, Cummings DE. Diabetes remission and reduced cardiovascular risk after gastric bypass in Asian Indians with body mass index < 35 kg/m(2). Surg Obes Relat Dis. 2010;6(4):332–8.
- Lee WJ, Wang W, Lee YC, et al. Effect of laparoscopic mini-gastric bypass for type 2 diabetes mellitus: comparison of BMI > 35 and < 35 kg/m². J Gastrointest Surg. 2008;12(5):945–52.
- 39. Hruby A, Hu FB. The epidemiology of obesity: a big picture. Pharmacoeconomics. 2015;33(7):673–89.
- Collaboration NCDRF. Trends in adult body-mass index in 200 countries from 1975 to 2014: a pooled analysis of 1698 population-based measurement studies with 19.2 million participants. Lancet. 2016; 387(10026):1377–96.
- Kim MK, Lee WY, Kang JH, et al. 2014 clinical practice guidelines for overweight and obesity in Korea. Endocrinol Metab (Seoul). 2014;29(4): 405–9.
- 42. Lee WJ, Aung L. Metabolic surgery for type 2 diabetes mellitus: experience from Asia. Diabetes Metab J. 2016;40(6):433–43.
- 43. (NGC). NGC. Guideline summary: Clinical practice guidelines for the management of overweight and obesity in adults, adolescents and children in Australia. In: National Guideline Clearinghouse (NGC) [Website] Rockville (MD): Agency for Healthcare Research and Quality (AHRQ); 2013. Available: https://www.guideline.gov. Accessed 19 Nov 2017.
- XM H. SJTU Ranks Second in 2014 Total Cites of International Publication in China. http://en.sjtu.edu.cn/news/sjtu-ranks-second-in-2014-total-cites-ofinternational-publication-in-china/ 2014; (Accessed 19 Nov 2017).
- American Society for Metabolic and Bariatric Surgery (ASMBS) ObesityWeek 2015. Based on the best estimation from available data. http://2015. obesityweek.com/welcome-to-obesityweek-2015/.
- El Chaar M, Hammoud N, Ezeji G, Claros L, Miletics M, Stoltzfus J. Laparoscopic sleeve gastrectomy versus laparoscopic roux-en-Y gastric bypass: a single center experience with 2 years follow-up. Obes Surg. 2015; 25(2):254–62.
- Biter LU, van Buuren MMA, Mannaerts GHH, et al. Quality of life 1 year after laparoscopic sleeve gastrectomy versus laparoscopic roux-en-Y gastric bypass: a randomized controlled trial focusing on gastroesophageal reflux disease. Obes Surg. 2017;27(10):2557–65.
- Arabi Basharic F, OlyaeeManesh A, Ranjbar Ezzat Abadi M, Shiryazdi SM, Shabahang H, Jangjoo A. Evaluation of laparoscopic sleeve gastrectomy compared with laparoscopic Roux-en-Y gastric bypass for people with morbid obesity: A systematic review and meta-analysis. Med J Islam Repub Iran. 2016;3:354.
- Li JF, Lai DD, Ni B, Sun KX. Comparison of laparoscopic roux-en-Y gastric bypass with laparoscopic sleeve gastrectomy for morbid obesity or type 2 diabetes mellitus: a meta-analysis of randomized controlled trials. Can J Surg. 2013;56(6):E158–64.
- Perrone F, Bianciardi E, Ippoliti S, Nardella J, Fabi F, Gentileschi P. Long-term effects of laparoscopic sleeve gastrectomy versus roux-en-Y gastric bypass for the treatment of morbid obesity: a monocentric prospective study with minimum follow-up of 5 years. Updat Surg. 2017;69(1):101–7.
- Solomon TP, Haus JM, Kelly KR, Rocco M, Kashyap SR, Kirwan JP. Improved pancreatic beta-cell function in type 2 diabetic patients after lifestyleinduced weight loss is related to glucose-dependent insulinotropic polypeptide. Diabetes Care. 2010;33(7):1561–6.
- 52. Tinahones FJ, Queipo-Ortuno MI, Clemente-Postigo M, Fernnadez-Garcia D, Mingrone G, Cardona F. Postprandial hypertriglyceridemia predicts

improvement in insulin resistance in obese patients after bariatric surgery. Surg Obes Relat Dis. 2013;9(2):213–8.

- Li J, Lai D, Wu D. Laparoscopic roux-en-Y gastric bypass versus laparoscopic sleeve gastrectomy to treat morbid obesity-related comorbidities: a systematic review and meta-analysis. Obes Surg. 2016;26(2):429–42.
- Rubino F, Nathan DM, Eckel RH, et al. Metabolic surgery in the treatment algorithm for type 2 diabetes: a joint statement by international diabetes organizations. Diabetes Care. 2016;39(6):861–77.
- 55. Mechanick JI, Youdim A, Jones DB, et al. Clinical practice guidelines for the perioperative nutritional, metabolic, and nonsurgical support of the bariatric surgery patient-2013 update: cosponsored by American Association of Clinical Endocrinologists, the Obesity Society, and American Society for Metabolic & bariatric surgery. Surg Obes Relat Dis. 2013;9(2):159–91.
- 56. Garber AJ, Abrahamson MJ, Barzilay JI, et al. Consensus statement by the American Association of Clinical Endocrinologists and American College of endocrinology on the comprehensive type 2 diabetes management Algorithm-2017 executive summary. Endocr Pract. 2017;23(2):207–38.
- Stegenga H, Haines A, Jones K, et al. GUIDELINES identification, assessment, and management of overweight and obesity: summary of updated NICE guidance. Bmj-Brit Med J. 2014;349.
- Rao WS, Shan CX, Zhang W, Jiang DZ, Qiu M. A meta-analysis of short-term outcomes of patients with type 2 diabetes mellitus and BMI ≤35 kg/m(2) undergoing roux-en-Y gastric bypass. World J Surg. 2015;39(1):223–30.
- Yip WCY, Sequeira IR, Plank LD, Poppitt SD. Prevalence of Pre-Diabetes across Ethnicities: A Review of Impaired Fasting Glucose (IFG) and Impaired Glucose Tolerance (IGT) for Classification of Dysglycaemia. Nutrients. 2017; 9(11).
- Ma RC, Chan JC. Type 2 diabetes in east Asians: similarities and differences with populations in Europe and the United States. Ann N Y Acad Sci. 2013; 1281:64–91.
- Boffetta P, McLerran D, Chen Y, et al. Body mass index and diabetes in Asia: a cross-sectional pooled analysis of 900,000 individuals in the Asia cohort consortium. PLoS One. 2011;6(6):e19930.

Ready to submit your research? Choose BMC and benefit from:

- fast, convenient online submission
- thorough peer review by experienced researchers in your field
- rapid publication on acceptance
- support for research data, including large and complex data types
- gold Open Access which fosters wider collaboration and increased citations
- maximum visibility for your research: over 100M website views per year

At BMC, research is always in progress.

Learn more biomedcentral.com/submissions

